



Agilia® Connect

Connected Infusion System

Catalog



Contents

Agilia Connect

Syringe infusion pumps

Agilia SP Syringe infusion pump6
Agilia SP MC & Agilia SP MC WiFi Advanced syringe infusion pumps7
Agilia SP TIVA & Agilia SP TIVA WiFi Syringe infusion pumps for intravenous anaesthesia8
Agilia SP PCA WiFi Patient-Controlled Analgesia (PCA) syringe infusion pump9

Volumetric infusion pumps

Agilia VP Volumetric infusion pump10	
Agilia VP MC & Agilia VP MC WiFi Advanced volumetric infusion pumps11	

Vigilant Software Suite

Software

Centerium The Data Solution Management14	1
Vigilant Bridge EMR Auto-documentation15	5
Vigilant Insight Quality Improvement	5
Vigilant Master Med Safe administration	7
Vigilant Sentinel Your smart infusion status18	3

Performances and Characteristics

Syringe infusion pumps

Agilia SP	22
Agilia SP MC & Agilia SP MC WiFi	23
Agilia SP TIVA & Agilia SP TIVA WiFi	24
Agilia SP PCA WiFi	25

Volumetric infusion pumps

Agilia VP26	
Agilia VPMC & Agilia VPMC WiFi27	

Racks

Agilia Link 4, 6, 8	
Link+ Agilia 4, 6, 8	

Software

Centerium & Vigilant Insight	30
Vigilant Bridge	31
Vigilant Master Med	32
Vigilant Sentinel	33
Agilia Partner	34

Accessories

Rolling Stand
Multi-Channel Rolling Stand
Twin Link Rolling Stand
Folding Handle (for Multi-Channel Rolling Stand)
Tray (for Multi-Channel Rolling Stand)
U-support (for Multi-Channel Rolling Stand)
Duo Agilia
Holder for Ambulance
Drop sensor
Agilia USB cable
Link+ Agilia RS232 cable
Link+ Agilia Nurse Call cable



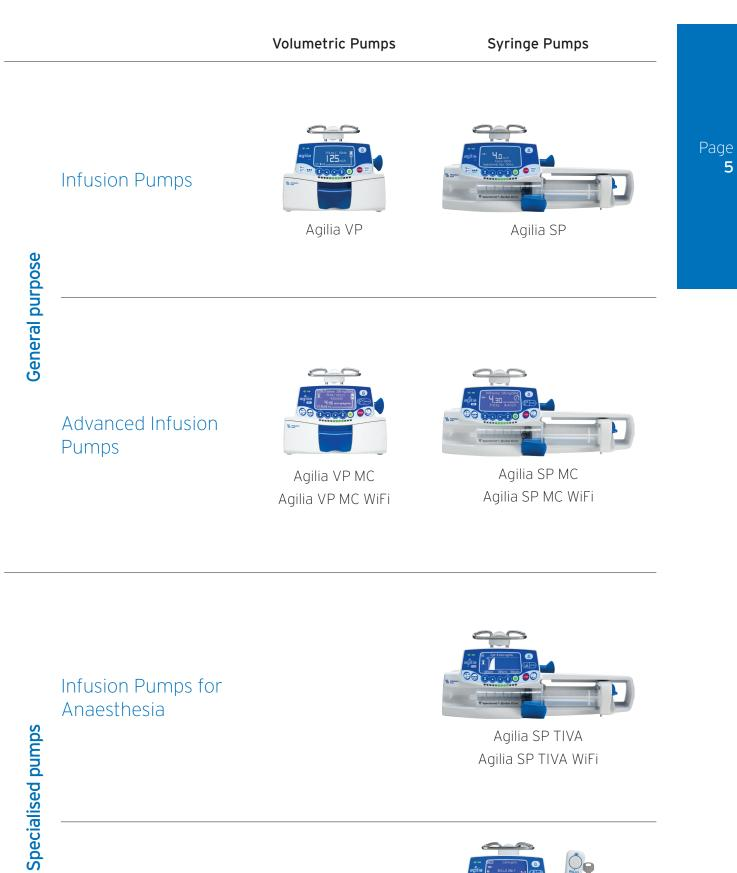
Agilia Connect

A complete range of connected infusion pumps

Agilia Connect is the new infusion system giving you control from your Fresenius Kabi Centerium server.

Powered by Vigilant Software Suite, you can securely and remotely configure and update your infusion fleet.





Infusion Pumps for PCA (Patient-Controlled Analgesia)



Agilia SP PCA WiFi

Agilia SP


Syringe infusion pump

Less programming time & Intuitive Settings

As for all devices Agilia range, special attention has been paid to ergonomics and robustness of the pumps in order to make it easy and pleasant to use



As for all devices of the Agilia range, special attention has been paid to the ergonomics of the pump in order to make it easy, robust and pleasant to use.



Intuitive and safe settings

- The infusion setting is guided and each step clearly identified.
- The displayed instructions are simple to follow. Intuitive settings increase user confidence.
- Sensors continuously check the correct administration of drugs in the syringe .
- Every handled part has been painted blue for easy identification by user.



Clear monitoring

- Infusion monitoring is easy thanks to a clear screen with key information at a glance.
- The syringe is always visible and the flow indicator lights enable quick and safe monitoring.
- The DPS functionality enables close pressure monitoring for early occlusion detection.

Robustness

- Push guard ensures arm protection against shocks.
- Glass-fiber material reinforces critical components protection.

Easy handling

- With an integrated handle, Agilia SP is extremely mobile, easy to carry and assemble. Up to 3 devices can be stacked.
- Combined with the Ambulance holder accessory, the pump is transportable anywhere.



Agilia SP MC & Agilia SP MC WiFi

Advanced syringe infusion pumps

Agilia SP MC offers a wide range of programming modes that suit all infusion protocols, from the simplest to the most advanced



On top of SP features and to meet the demand of a changing clinical environment, Agilila SP MC has been developed to be used intuitively and to promote more safety and comfort.

+∕w Programming mode ○ Flow rate (mL/h)	
■ Dose	(

Adaptable to all protocols

- Agilia SP MC offers a wide range of programming modes: loading dose, micro-infusion, manual bolus, programmed bolus.
- The Agilia SP MC can receive up to 19 profiles with 200 drugs each.



Dose rate programmation

 The pump can be programmed in dose rate with direct translation into flow rate in mL/h.

Optimal programming

- The infusion can be programmed from 0.1 up to 1200 mL/h.
- Multiple dose rate units available to mach all clinical practices.



Agilia SP TIVA & Agilia SP TIVA WiFi

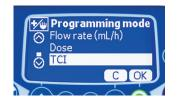
Syringe infusion pumps for intravenous anaesthesia

The Agilia SP TIVA provides pharmacokinetic TCI models covering the widest range of patient population, including children



Agilia SP TIVA with the following pharmacokinetic models, all in plasma as well as effect target.

- Marsh & Schnider for Propofol administration in adults
- Kataria & Paedfusor for Propofol administration on pediatrics



Intuitive setting

- The infusion setting is guided and each step clearly identified. Modes mL/h, Dose and TCI at your disposal.
- The displayed instructions are simple to follow. Intuitive settings increase user confidence.



Clear monitoring

- Monitoring is simple thanks to easily accessible numerical and graphical information.
- The syringe is always visible and the flow indicator lights enable quick and safe monitoring.

 Minto, Gepts & Scott for Remifentanil, Sufentanil and Alfentanil administration in adults



Quick history access

The graph key gives direct access to TCI information:



- TCI Infusion history, both in dose and flow rate.
- Key infusion parameters.
- Target and concentration history.
- Wake up time.

Agilia SP PCA WiFi

Patient-Controlled Analgesia (PCA) syringe infusion pump

Take control of the pain with Agilia SP PCA to deliver the prescription at your patient's pattern





Agilia SP PCA proposes 4 PCA modes to accommodate to every protocol:

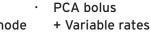
•

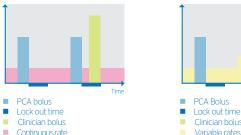
· PCA bolus only






Continuous rate mode · PCA bolus + Continuous rate mode







Easy to use

- Intuitive workflow through a simple Menu.
- Easy loading dose and clinician bolus set up.
- A PCA history available to follow your patient's events.
- Monitoring at a glance.

Safe

- Full syringe protection with a key lock to complete a safe self-administration.
- Agilia SP PCA can be used in general infusion mode with a secured hardware and software protection of the pump.
- Keypad protection by password to avoid overdose of medication.

Ergonomic handset

- Comfortable shape and size for your patient.
- Stroke length to get the right feeling.



Agilia VP

Volumetric infusion pump

Less programming time & Intuitive Settings

As for all devices Agilia range, special attention has been paid to ergonomics and robustness of the pumps in order to make it easy and pleasant to use



To meet the demands of a changing clinical environment, Agilia VP has been developed to be used intuitively and to promote more safety and comfort.

Intuitive setting

- The infusion setting is guided and each step clearly identified.
- The displayed instructions are simple to follow. Intuitive settings increase user confidence.





Clear monitoring

- Monitoring is simple thanks to easily accessible numerical and graphical information.
- The syringe is always visible and the flow indicator lights enable quick and safe monitoring.

Ensuring continuous infusion

 With its integrated handle, Agilia VP is extremely mobile, easy to carry and assemble. Up to three devices can be stacked.



Agilia VP MC & Agilia VP MC WiFi

Advanced volumetric infusion pumps

Agilia VP MC offers a wide range of flow rates as well as programming modes that suit all infusion protocols, from the simplest to the most advanced



As for all devices of the Agilia range, special attention has been paid to the ergonomics of the pump in order to make it easy and pleasant to use.

Adaptable to all protocols

 Agilia VP MC offers a wide range of programming modes: loading dose, micro-infusion, manual bolus, programmed bolus, drop /min...

A wide range of flow rates

- The infusion can be programmed from 0.1 up to 1500 mL/h.
- The flow rate range available from the keyboard can be configured.



Dose rate programmation

 The pump can be programmed in dose rate with direct translation into flow rate in mL/h.

Safety in line

- The SafeClip on the Volumat Lines automatically clamps the line to avoid any risk of free-flow when the door is opened.
- The connectors with different shapes and colour codes facilitate the installation and make it impossible to insert the administration set the wrong way.





Vigilant® Software Suite Intuitive, powerful and secured control

The Agilia Connect sytem seamlessly integrates with hospital IT infrastructures guaranteeing the confidentiality, integrity and availability of your infusion data.

The system supports WiFi connectivity using the latest cybersecurity standards.





Centerium The Data Solution management

- Centerium is a software application that enables remote distribution
- of drug libraries and monitoring a fleet of devices.



Vigilant Bridge EMR Auto-documentation

Vigilant Bridge is a software application embedded in Centerium providing interoperability between our pumps and the PDMS/EMR using HL7 standard and IHE profiles.



Vigilant Insight Quality Improvement

Vigilant Software is a software embedded in Centerium that collects infusion data and generates reports to analyse and improve drug library utilization and infusion practices.



Vigilant Master Med Safe administration

Vigilant Master Med a software that will enable you to create, customise and distribute drug libraries according to the needs of all your clinical care units.



Vigilant Sentinel Your smart infusion status

Vigilant Sentinel provides infusion status to organise and prioritise nurse actions at the bedside.



Agilia Partner Maintenance software

Agilia Partner is the application that will help you perform upgrade operations on pumps software and hardware.



Centerium

Access Infusion Data, anywhere, anytime

- Easy drug and fleet management
- Simple integration with hospital IT systems
- Latest cybersecurity standards

	Distribution	n Policies		History		Details				
∠	Date Created	Hospital	Ward	Status	Progress		Pumps Looded	Pumps Tetal		
6	4/22/2014 4:47 PM	Royel Berkshire	Albert Ward	In Progress		22 1		18	View Pumps	Abo
									s Total	
1		Agilia SP MC						1	1	
		Agilia MC						2	5	
2		Agilia SP MC						1	6	
		Aglia MC						0	6	
ŧ	4/22/2014 4:47 PM	Royel Berkshire	Sidmouth Ward	In Progress		211	3	14	View Pumps	Abo
	4/22/2014 4:47 PM	Salisbury	Avon Ward	In Progress		56 1		16	View Pumps	A60
	4/22/2014 4:47 PM	Royal Berkshire	Adelaide Ward	In Progress		21	3	14	View Pumps	Abo
	4/22/2014 4:47 PM	Royel Mersden Hospital	Markus Ward	In Progress		38 1	3	8	View Pumps	Abor
	4/22/2014 4:47 PM	Royal Berkshire	Hopkins Ward	In Progress		54 1	, ,	13	View Pumps	Abor

Fleet Monitoring

- Monitor status of installed pumps.
- Designed to support your hospital's topology.
- Save hardware and software costs with a centralized database.

Infusion System Deployment

- A single instance of the server software can manage up to 3,000 devices.
- Low network bandwidth consumption: data transfer rate of 3 Mbps.

Cybersecurity

- Secured communication with other applications using digital certificates.
- Proprietary HMAC from Centerium to Fresenius Kabi infusion devices.
- User authentication integrated with MS Active Directory.
- Centerium guarantees confidentiality, integrity and availability of infusion data.





Vigilant Bridge

EMR Auto-documentation Software

- A software to provide you with a smooth interoperability between our pumps and your PDMS/EMR
- A sustainable investment by using a standard language, HL7 and IHE profiles
- An auto-documentation interface for connectivity to reduce nurse charting time

Connectivity with Vigilant Bridge

Vigilant Bridge is a software enabling interoperability with any EMR (Electronical Medical Records) compatible with HL7/IHE standard.

Vigilant Bridge provides auto-documentation workflow by collecting pump's infusion status & events, within a ward through rack Link+, and transmits it to the EMR's flowsheet for nurse review.

Vigilant Bridge is based on Centerium Data Management Solution and therefore compatible with the Agilia Connect Infusion System.

Fresenius Kabi is an active member of IHE (Integrating the Healthcare Enterprise)

IHE is a group of healthcare industry representatives that work to improve the way health care systems share information electronically (https://www.ihe.net).

IHE compliance claims:

- Nurse time saving thanks to auto-documentation interface.
- · Reliable and consistent data quality between medical devices and information system.
- Implementation workload/investment economy.

Vigilant Bridge is compatible with the following standard and profiles versions:

- HL7, Standard Version 2.6
- IHE Patient Care Devices (PCD) Technical Framework:
 - Device Enterprise Communication (DEC)
 - Infusion Pump Event Communication (IPEC)

Vigilant Bridge cybersecurity and interface disruption management

In the event of an interface messaging disruption, Vigilant Bridge manages a downtime process to ensure that messages are filed in sequence when the HL7 connection is available. For cybersecurity reason Vigilant Bridge also secures communication over network with EMR buy using HTTP over TLS authentication.

HL7 standard & IHE profile include mechanisms to prevent loss of data when communication with EMR is broken.

PDMS connectivity

Thanks to Vigilant Bridge and HL7, we have started interoperability with Cerner, Epic, Philips, Copra and more third parties to come.



Vigilant Insight

Vigilant Insight is a software that collects infusion data and generates reports to analyze and improve drug library utilization and infusion practices.



Overview of the infusion practices use in the entire hospital

- Each level of location can be displayed: organization, hospital, ward and profile.
- Get a vision of: Drug Library, Drug X and Basic Profile use ratios, per location.
- Track any drug infusion.

Get automated reports of alerts & alarms in order to help to

- Reduce human errors.
- Prevent alarm fatigue.
- Improve Vigilant Master Med.
- Improve clinical practices.

Powerful and user friendly

- Web based software: access your data seamlessly from any location.
- Powerful data management. From global fleet to unitary pump.
- Exportable analytics reports.
- Visibility to your "Hidden" infusion data.
- Retrospective analysis of infusion pump utilization.



Manage the infusion devices distribution through the dashboard

- Track unused pumps.
- Size your fleet according to your needs.
- Optimize your investment.



Vigilant Master Med is a software that will enable you to create, customise and distribute drug libraries according to the needs of all your clinical care units.

	Master Drug Library					1 VMM_Admit
	DRUGS					+000
	Search	Q Libraries 👪 💙 Catego	ry 🗚 💙 🛛 Last Modified Anytime 🦄			
	Status	Drug Name	Orug Libraries Therapies	Category	Last Modified	Selected drugs) 0, therapys)
Δ.		50% Dextrose-Insulin	3 1	ended.	0314/2018 6:07 PM	~
		Adrenaline	0 5		03/13/2018 6:16 PM	*
		Affertanil	0 1		0314/2018 6:15 PM	*
•		Alfentanii - TCI	0 0		03/22/2018 10:40 AM	*
8		Atteplase PE	0 2		03/13/2018 6:14 PM	*
		Aminophylline (CENT)	1 1		03/14/2018 6:17 PM	*
۲		AMOdarane	2 3		03/14/2018 6/21 PM	*
ىك		Atracurium	2 1		0314/2018 6/24 PM	*
		BENzy/PENcillin	2 1		0314/2018/6/25 PM	×
		Clindamycin	0 3		0313/2018 5/20 PM	*
120						

More features and customisation

- Sharing parameters values across devices for a better analysis of outcome.
- Simple decimals management: micro and macro modes.
- All infusion modes are vailable for compatible Agilia Connect pumps, including Ramp and Sequential modes.
- Safety configuration features at the therapy level to reduce risk of errors.
- Advanced clinical features for PCA & TCI infusions.

Latest safety standards

- Reduce adverse drug administration event with hard and soft limits.
- Secured Dataset released process.
- Up-to-date with the latest cyber communication standards.

Leverage your investment

Easy and scalable drug management.

- One DERS for all Agilia Connect Infusion devices.
- Ease large distribution of drug libraries through WiFi connectivity thanks to Centerium.
- Share clinical data with colleagues and hospital within the same organisation.
- Optimise drug and dosage usage in combination with Vigilant Insight.



Vigilant Sentinel

Vigilant Sentinel provides smart infusion status to effectively help nurses to prioritize their actions at the bedside.

Vigilant Sentinel enables to anticipate events thus reducing stress due to infusion pumps and alarm fatigue.



Optimize your workflow

- Closely follow-up all of your patients from a single place.
- Keep constantly informed about any required action at a bedside.
- Use ward and bedside views according to your needs.

Reduce alarm fatigue

- Have a constant view of the infusion status with different levels of details.
- Anticipate end of infusions and help to prevent therapy interruptions.
- Immediately detect pumps on battery before it starts getting discharged.

Manage your time

- Anticipate the preparation of new bags and syringes for a peace of mind.
- Locate easily available pumps.
- Avoid unnecessary visits to isolated patients.



"The touchscreen makes it very easy to operate and delivers very relevant information. The system is very intuitive, and we find the required information very easily and on time. The evolution of the software is very good and well accepted by the user."

No	otes																			
_										 									_	
_										 									_	
—										 									—	Page
_		—	—		—	_	_			 	—		—	_	—				_	19
_			_	_	_	_	_	_	_	 _	_	_	_		_	_	_	_	_	
_										 									_	
_										 									_	
_										 									_	
_										 									_	
_										 									_	
_										 									_	
—										 									—	
_		—			—					 				—	—		—		_	
_		—							—	 			—						_	
_			_							 	_		_						_	
_										 									_	
_										 									_	
_							_			 									_	
_										 									_	
_										 									_	
_																			—	
_										 									_	
_										 									_	
—										 									—	
_										 									_	
_										 			_						_	

Notes

—	—	 	 	 	 	 	—	 	 	 	 -
—		 	 	 	 	 		 	 	 	 _
		 	 	 	 	 	—	 	 	 	 —
—		 	 	 	 	 		 	 	 	 —
_		 	 	 	 	 		 	 	 	 _
—		 	 	 	 	 		 	 	 	 _
—		 	 	 	 	 		 	 	 	 _
—		 	 	 	 	 	—	 	 	 	 —
—		 	 	 	 	 		 	 	 	 _
_		 	 	 	 	 		 	 	 	 _
		 	 	 	 	 	—	 	 	 	 _
—		 	 	 	 	 		 	 	 	 —
_		 	 	 	 	 		 	 	 	 _
		 	 	 	 	 		 	 	 	 —
_		 	 	 	 	 		 	 	 	 —
_		 	 	 	 	 		 	 	 	 —
		 	 	 	 	 		 	 	 	 _
_		 	 	 	 	 		 	 	 	 _
		 	 	 	 	 		 	 	 	 _
		 	 	 	 	 		 	 	 	 _
_		 	 	 	 	 		 	 	 	 _
_		 	 	 	 	 		 	 	 	 _
_		 	 	 	 	 		 	 	 	 _
_		 	 	 	 	 		 	 	 	 —
—		 	 	 	 	 		 	 	 	 —
_		 	 	 	 	 		 	 	 	 _

Performances and Characteristics

Agilia SP

Infusior

Flow rate range

0.1 - 1200 mL/h, depending on the syringe capacity.

mL/h), 1 mL/h from 100 to 1200 mL/h.

Flow rate can be restricted (hard limits) per syringe capacities with Vigilant Master Med, The Dose Error Reduction Software.

Syringe capacities

5, 10, 20, 30/35, 50/60 CC.

Types of syringe

Up to 100 types.

Infusion modes ml /h mode.

Volume / time: 0.1 - 99.9 mL; 00h01 - 96h00. Volume limit: 0.1 - 999 mL

Volume infused

0.1 - 999 mL

Priming

3 modes: Mandatory, not mandatory, or advised / Rate: 1200 mL/h.

Bolus

Direct bolus: Rate: 50 - 1200 mL/h (50 mL/h increment).

End infusion (V/T & VL)

KVO: adjustable from 0.1 to 5 mL/h, continuous infusion or stop.

Fast start

Not mandatory prime set by default resulting in fast start if user does not prime with bolus button ensuring programmed flow rate to be reached faster.

Pause

Programmable from 1 minute to 24 hours, increments from minute to minute. Data log event

1500 data log events in real time

Graphical history

Volume / dose infused, pressure, flow rate.

Niaht mode

The night mode decreases the brightness of the screen and the green lights. The key beep can optionally be turned off. The night mode can be programmed manually or automatically in a variable time range.

Profiles

Basic Profile: infusion without any display of the drug names.

1 custom profile configurable with Vigilant Master Med.

Drug list with a list of drug names. Configuration only: custom pump configuration without drug name.

Pressure management

Pressure modes

2 modes available: variable or 3 pre-set levels - Range from 50 to 900 mmHg. (25 mmHg increment from 50 to 250 mmHg / 50 mmHg increment from 250 to 900 mmHg). Can be enables / disabled and adjusted.

DPS

The Dynamic Pressure System - DPS - warns of pressure variations. A risk of obstruction or a possible leak in the infusion line can thus be anticipated.

Pressure monitoring

Graphic representation of the pressure in the infusion line and of the pressure limit thanks to the pictogram.

Anti-bolus system

Reduces significantly bolus after occlusion release*

≤ 0.35 mL max for a 50 mL syringe.

* Test condition: Back pressure: O mmHg - Syringe: BD Precise.

Alarms / Pre-alarms / Security

Pump status

GREEN for infusion in progress.

- ORANGE for Low and Medium priority.
- RED for High priority. Visibility at 4 meters minimum.

All alarms are expressed by means of light indicators, written words, pictograms and sound beeps

Syringes installation control

Syringe barrel clasp check, plunger head detection, anti-siphon system check, flange detection.

Infusion control

Occlusion pressure pre-alarm, occlusion pressure alarm, end of infusion pre-alarm, end of infusion alarm, volume limit pre-alarm, volume limit alarm, keypad manual locking or keypad autolock, hard and soft flow rate limits, start infusion at pause end.

Device control

Disengaged driving mechanism alarm, low battery pre-alarm, discharged battery alarm, battery capacity display in hours and minutes, unconfirmed programming, technical malfunction alarm (auto-test, rotation), drive system advance check, watchdog check, communication connection failure, plug-head disengagement, auto-lock/lock code (on Keypad).

Maintenance

Preventive maintenance warning.

Technical specifications

Manual pusher

Protection for the ongoing infusion thanks to "Push-Guard"

Display

Blue graphic LCD monochrome, size 66 mm x 33 mm (256 x 128 pixels).

Swinglock clamp

Versatile clamp that allows the fixation on a rail or on a pole (Pole: 20-40 mm max. / Rail: 25-35 x 10 mm)

Stackability

Up to 3 devices self-stackable on a pole Dimensions (h/w/d) / weight 135 X 345 X 170 mm / ~ 2.1 ka

Battery

Characteristics: 7.2 V 2.2 Ah - Li-ion Smart battery, remaining battery life and battery charge level available on the display.

Battery Life (when fully charged): > 11 h at 5 mL/h

Battery recharge: Pump OFF: < 6 h

Pump ON: < 20 h

Waterproofness IP22

Power supply

100 V - 240 V ~ / 50 / 60 Hz with functional earth.

Compliance

Electromagnetic compatibility EMC

IEC 60601-1-2, IEC 60601-2-24 Medical Device Directive

CE 0123 marking in compliance with the Concil Directive 93/42/EEC

Electrical Compliance Protection against leakage current: Defibrillation-proof type CF

Protection against electric shocks: class II in accordance with IEC 60601-1 Alarm system

IEC 60601-1-8

Usuability Engineering

IEC 60601-1-6 and IEC 62366

0.1 mL/h increment from 0.1 to 99.9 mL/h (optionally 0.01 mL/h from 0.10 to 9.99

Flow rate accuracy

+/-1% on mechanism ; +/-2% on syringes.

Agilia SP MC & Agilia SP MC WiFi

Infusion

Flow rate range

0.1-1200 ml /h

0.1 mL/h increment from 0.1 to 99.9 mL/h (optionally 0.01 mL/h from 0.10 to 9.99 mL/h), 1 mL/h from 100 to 1200 mL/h.

Flow rate can be restricted for each drug (soft and hard limits) with Vigilant Master Med, The Dose Error Reduction Software.

Flow rate accuracy

+/-1% on mechanism : +/-2% on syringes.

Syringes capacities

10, 20, 30/35, 50/60 CC

Type of syringe

Up to 100 types

Infusion Modes

- mL/h mode
- Dose rate mode: ng/h, ng/kg/min, ng/kg/h, microg/min, microg/h, microg/kg/min, microg/kg/h, mg/min, mg/h, mg/24h, mg/kg/min, mg/kg/h, mg/kg/24h, mg/m²/h, mg/m²/24h, g/h, g/kg/min, g/kg/h, g/kg/24h, mg/m²/24h, mmol/h, mmol/kg/h, mmol/kg/24h, mU/min, mU/kg/min, mU/kg/h, U/min, U/h, U/kg/min, U/kg/h, kcal/h, kcal/24h, kcal/kg/h, mEq/min, mEq/h, mEq/kg/min, mEq/kg/h.
- Dilution setting: -- units / mL or -- units / -- mL. With or without loading dose.
- Volume or dose / time: 0.1 99.9 mL; 00 h 01 96 h 00.
- Volume limit: 0.1 999 mL
- Volume/Dose infused

Volume: 0.1 - 999 mL / Dose: 0.1 - 9999 units

Priming

3 modes: mandatory, not mandatory, or advised / Rate: 1200 mL/h

Bolus

- Direct bolus: Rate: 50 1200 mL/h (50 mL/h increment)
- Programmed bolus (dose or volume / time): 0.1 99.9 mL 0.01 - 9999 units / 1 second - 24 h.

Loading dose

Dose / time: 0.01 - 9999 units / 1 second - 24 h.

Rate auto-calculation.

End infusion (V/T & VL)

KVO: adjustable from 0.1 to 5 mL/h, continuous infusion or stop.

Fast start

Not mandatory prime set by default resulting in fast start if user does not prime with bolus button ensuring programmed flow rate to be reached faster.

Pause

Programmation from 1 minute to 24 hours, increments from minute to minute

Data log event

1500 data log events in real time.

Graphical history

Volume / dose infused, pressure, flow rate

Night mode

The night mode decreases the brightness of the screen and the green lights. The key beep can optionally be turned off. The night mode can be programmed manually or automatically in a variable time range

Profiles

Basic Profile: infusion without any display of the drug names 19 Custom profiles configurable with Vigilant Master Med: Drug library to be created with up to 200 drugs.

Drug list with a list of drug names

Configuration only: Custom pump configuration without Drug Name.

Pressure management

Pressure modes

2 modes available: variable or 3 pre-set levels - Range from 50 to 900 mmHg. (25 mmHg increment from 50 to 250 mmHg / 50 mmHg increment from 250 to 900 mmHg). Can be enabled / disabled and adjusted.

DPS

The Dynamic Pressure System - DPS - warns of pressure variations. A risk of obstruction or a possible leak in the infusion line can thus be anticipated.

Pressure monitoring

Graphic representation of the pressure in the infusion line and of the pressure limit thanks to the pictogram.

Anti-bolus system

Reduces significantly bolus after occlusion release*

< 0.35 mL max for a 50 mL svringe

Test condition: Back pressure: O mmHg - Syringe: BD Precise

Alarms / Pre-alarms / Security

Pump status

- GREEN for infusion in progress ORANGE for Low and Medium priority.
- RED for High priority.

Visibility at 4 meters minimum.

All alarms are expressed by means of light indicators, written words, pictograms and sound beeps

23

Svringes installation control

Syringe barrel clasp check, plunger head detection, anti-siphon system check, flange detection.

Infusion control

Occlusion pressure pre-alarm, occlusion pressure alarm, end of infusion pre-alarm, end of infusion alarm, volume limit pre-alarm, volume limit alarm, hard and soft flow rate limits, start infusion at pause end.

Device control

Disengaged driving mechanism alarm, low battery pre-alarm, discharged battery alarm, battery capacity display in hours and minutes, unconfirmed programming, technical malfunction alarm (auto-test, rotation), drive system advance check, watchdog check, communication connection failure, plug-head disengagement, auto-lock/lock code (on Keypad).

Maintenance

Preventive maintenance warning.

Technical specifications

Manual pusher

Protection for the ongoing infusion thanks to "Push-Guard"

Display

Blue graphic LCD monochrome, size 66 mm x 33 mm (256 x 128 pixels).

Swinglock clamp

Versatile clamp that allows the fixation on a rail or on a pole (Pole: 20-40 mm max. / Rail: 25-35 x 10 mm).

Stackability

Up to 3 devices self-stackable on a pole.

Dimensions (h/w/d) / weight

135 X 345 X 170 mm / ~ 2.1 kg

Battery

Characteristics: 7.2 V 2.2 Ah - Li-ion Smart battery, remaining battery life and battery charge level available on the display.

Battery Life (when fully charged):

- Aglia SP MC and Aglia SP MC WiFi (WiFi disabled / not used): >11 h at 5 mL/h Aglia SP MC WiFi (WiFi enabled): >6 h at 5 mL/h

Battery recharge

Pump OFF: < 6 h

Pump ON: < 20 h

Waterproofness

Power supply

100 V - 240 V ~ / 50 / 60 Hz with functional earth.

Compliance

Electromagnetic compatibility EMC IEC 60601-1-2, IEC 60601-2-24

Medical Device Directive

CE 0123 marking in compliance with the Concil Directive 93/42/EEC

Electrical Compliance

Usuability Engineering IEC 60601-1-6 and IEC 62366

4.900 -> 5.850 GHz (High Band)

WPA/WPA2-Entreprise, WPA/WPA2-PSK

Alarm system

IEC 60601-1-8

Wireless LAN

Technology

Modulation

Wireless Security

Network Protocols TCP, IPv4, DHCP, HTTP CE, FCC and IC compliant.

Protection against leakage current: Defibrillation-proof type CF Protection against electric shocks: class II in accordance with IEC 60601-1

IEEE 802.11 a/b/g/n. Frequency Band: 2.400 -> 2.500 GHz (2.4 GHz is ISM band) /

OFDM with BPSK, QPSK, 16-QAM, and 64-QAM 802,11b with CCK and DSSS

Agilia SP TIVA & Agilia SP TIVA WiFi

24

Flow rate range 0.1-1200 ml /h

0.1 mL/h increment from 0.1 to 99.9 mL/h (optionally 0.01 mL/h from 0.10 to 9.99 mL/h), 1 mL/h from 100 to 1200 mL/h.

Flow rate can be restricted for each drug (soft and hard limits) with Vigilant Master Med, The Dose Error Reduction Software.

Flow rate accuracy

1% on mechanism : +/- 2% on syringes

Syringes capacities

5, 10, 20, 30/35, 50/60 CC

Type of syringe

Up to 100 types

Infusion Modes

- mL/h mode
- Dose rate modes: ng/h, ng/kg/min, ng/kg/h, micro g/min, microg/h, microg/kg/min, microg/kg/h, mg/min, mg/h, mg/24h, mg/kg/min, mg/kg/h, mg/kg/24h, mg/m²/h, mg/m²/24h, g/h, g/kg/min, g/kg/h, g/kg/24h, mol/h mmol/kg/h, mmol/kg/24h, mU/min, mU/kg/min, mU/kg/h, U/min, U/h, U/kg/min, U/kg/h, kcal/2h, kcal/24h, kcal/kg/h, mEq/min, mEq/h, mEq/kg/min, mEq/kg/h. TCl infusion mode.
- Dilution setting: -- units / mL or -- units / -- mL.
- With or without loading dose.
- Volume or dose / time: 0.1 99.9 mL; 00 h 01 96 h 00.

Volume limit: 0.1 - 999 mL

TCI Mode

Pharmacokinetic Models

- Marsh & Schnider for Propofol administration on adults.
- Kataria & Paedfusor for Propofol administration on pediatrics.
- Minto, Gepts & Scott for Remifentanil, Sufentanil and Alfentanil.

Administration in adults

Targets: TCI Effect or Plasma control Modes

Volume/Dose infused

Volume: 0.1 - 999 mL / Dose: 0.1 - 9999 units.

Priming 3 modes: mandatory, not mandatory, or advised / Rate: 1200 mL/h.

Bolus

Direct bolus: Rate: 50 - 1200 mL/h (50 mL/h increment) Programmed bolus (dose or volume / time): 0.1 - 99.9 mL 0.01 - 9999 units / 1 second - 24 h.

Induction dose

Dose / time: 0.01 - 9999 units / 1 second - 24 h.

Rate auto-calculation.

End infusion (V/T & VL)

KVO: adjustable from 0.1 to 5 mL/h, continuous infusion or stop.

Fast start

Not mandatory prime set by default resulting in fast start if user does not prime with bolus button ensuring programmed flow rate to be reached faster.

Pause

Programmation from 1 minute to 24 hours, increments from minute to minute.

Data log event

1500 data log events in real time.

Graphical history Volume / dose infused, pressure, flow rate.

Night mode

The night mode decreases the brightness of the screen and the green lights. The key beep can optionally be turned off. The night mode can be programmed manually or automatically in a variable time range.

Profiles

Basic Profile: infusion without any display of the drug names and with TCI modes. 19 Custom profiles configurable with Vigilant Master Med: Drug library to be created with up to 200 drugs.

Drug list with a list of drug names.

Configuration only: Custom pump configuration without Drug Name

Pressure management

Pressure modes

2 modes available: variable or 3 pre-set levels - Range from 50 to 900 mmHg. (25 mmHg increment from 50 to 250 mmHg / 50 mmHg increment from 250 to 900 mmHg). Can be enables / disabled and adjusted.

DPS

The Dynamic Pressure System - DPS - warns of pressure variations. A risk of obstruction or a possible leak in the infusion line can thus be anticipated.

Pressure monitoring

Graphic representation of the pressure in the infusion line and of the pressure limit thanks to the pictogram.

Anti-bolus system

Reduces significantly bolus after occlusion release*

< 0.35 mL max for a 50 mL syringe.

* Test condition: Back pressure: 0 mmHg - Syringe: BD Precise.

Alarms / Pre-alarms / Security

Pump status

- GREEN for infusion in progress. ORANGE for Low and Medium priority.
- RED for High priority.
- Visibility at 4 meters minimum.

All alarms are expressed by means of light indicators, written words, pictograms and sound beeps

Syringes installation control

Syringe barrel clasp check, plunger head detection, anti-siphon system check, flange detection.

Infusion control

Occlusion pressure pre-alarm, occlusion pressure alarm, end of infusion pre-alarm, end of infusion alarm, volume limit pre-alarm, volume limit alarm, hard and soft flow rate limits, start infusion at pause end.

Device control

Disengaged driving mechanism alarm, low battery pre-alarm, discharged battery alarm, battery capacity display in hours and minutes, unconfirmed programming, technical malfunction alarm (auto-test, rotation), drive system advance check, watchdog check, communication connection failure, plug-head disengagement, auto-lock/lock code (on Keypad).

Maintenance

Preventive maintenance warning.

Technical specifications

Manual pusher

Protection for the ongoing infusion thanks to "Push-Guard"

Display

Blue graphic LCD monochrome, size 66 mm x 33 mm (256 x 128 pixels).

Swinglock clamp

Versatile clamp that allows the fixation on a rail or on a pole (Pole: 20-40 mm max. / Rail: 25-35 x 10 mm)

Stackability

Up to 3 devices self-stackable on a pole Dimensions (h/w/d) / weight

135 X 345 X 170 mm / ~ 2.1 kg

Battery

Characteristics: 7.2 V 2.2 Ah - Li-ion Smart battery, remaining battery life and battery charge level available on the display.

Battery Life (when fully charged):

Agilia SP TIVA and Agilia SP TIVA WiFi (WiFi disabled / not used): > 11 h at 5 mL/h Agilia SP TIVA WiFi (WiFi enabled): > 6 h at 5 mL/h

Battery recharge Pump OFF: < 6 h Pump ON: < 20 h

Medical Device Directive

Electrical Compliance

Usuability Engineering IEC 60601-1-6 and IEC 62366

Alarm system

IEC 60601-1-8

Technology

Modulation

Wireless Security

Network Protocols

TCP, IPv4, DHCP, HTTP.

CE, FCC and IC compliant.

Waterproofness

Power supply

100 V - 240 V ~ / 50 / 60 Hz with functional earth.

electric shocks: class II in accordance with IEC 60601-1

CE 0123 marking in compliance with the Concil Directive 93/42/EEC

Protection against leakage current: Defibrillation-proof type CF Protection against

IEEE 80.211 a/b/g/n. Frequency Band: 2.400 -> 2.500 GHz (2.4 GHz is ISM band) / 4.900 -> 5.850 GHz (High Band).

OFDM with BPSK, QPSK, 16-QAM, and 64-QAM 802,11b with CCK and DSSS.

Compliance

Electromagnetic compatibility EMC IEC 60601-1-2, IEC 60601-2-24

Wireless LAN (For Agilia SP TIVA WiFi only)

WPA/WPA2-Entreprise, WPA/WPA2-PSK

Agilia SP PCA WiFi

Infusior

Flow rate range

0.1 - 1200 mL/h, depending on the syringe capacity (0.1 mL/h increment). Flow rate can be restricted for each drug (soft and hard limits) with Vigilant Master Med, The Dose Error Reduction Software.

Flow rate accuracy

/-1% on mechanism : +/-2% on syringes

Syringes capacities

10, 20, 30/35, 50/60 CC

Type of syringe

Up to 100 different types.

PCA Infusion modes

- PCA bolus mode
- Continuous rate mode
- PCA bolus + continuous mode
- PCA bolus + variable rates mode

All programmable in dosing units (mcg, mg, mcg/kg, mg/kg) or in volume (mL). PCA bolus

0 to 10 mL, 0 to 100 mg, 0 to 1000 mcg, 0 to 100 mcg/kg, 0 to 10 mg/kg. rate from 40 to 1200 mL/h.

Lock out time

1 to 120 minutes

Patient Handset

Ergonomic design, waterproof, with light, with handstrap, beep emission **Clinician bolus**

Available at start-up as a loading dose, available during the PCA cycle with a password. Hardware & Software protection

Optional syringe protective cover with key lock, password required.

Cumulated limits

- Adjustable in 1, 2, 4, 12 or 24 h. In total dose given (in mL, or mg, or mg/kg, mcg, mcg/kg). and/or
- In number of PCA boluses given.

PCA history

- Follow-up from 1h to 24h.
- Total dose given. Number of PCA boluses attempted.
- Number of PCA boluses given.
- Number of clinician boluses
- Background dose.

General Infusion Modes

mL/h mode.

- Dose rate mode: ng/h, ng/kg/min, ng/kg/h, microg/min, microg/h, microg/kg/min, microg/kg/h, mg/min, mg/h, mg/24h, mg/kg/min, mg/kg/h, mg/kg/24h, g/m²/h, mg/m²/24h, g/h, g/kg/min, g/kg/h, g/kg/24h, mmol/h, mmol/kg/h, mmol/kg/24h, mU/min, mU/kg/min, mU/kg/h, U/min, U/h, U/kg/min, U/kg/h, kcal/h, kcal/24h, kcal/kg/h, mEq/min, mEq/h, mEq/kg/min, mEq/kg/h. Dilution setting: -- units / mL or -- units / -- mL.
- With or without loading dose.
- Volume or dose / time: 0.1 99.9 mL; 00 h 01 96 h 00.

Volume limit: 0.1 - 999 mL.

Volume/Dose infused

Volume : 0.1 - 999 mL / Dose: 0.1 - 9999 units.

Priming

3 modes: mandatory, not mandatory, or advised / Rate: 1200 mL/h. Bolus

Direct bolus: Rate: 50 - 1200 mL/h (50 mL/h increment) Programmed bolus (dose or volume / time): 0.1 - 99.9 mL ; 0,1 - 9999 units / 1 min - 24 h

Pause

Program from 1 minute to 24 hours with 1 minute increment

Data log event

1500 data log events in real time.

Night mode

The night mode decreases the brightness of the screen and the green lights. The key beep can eventually be turned off. The night mode can be programmed manually or automatically in a variable time range

Profiles

Basic Profile: infusion without any display of the drug names and with PCA infusion modes. 19 Custom profiles configurable with Vigilant Master Med: Drug library to be created with up to 200 drugs.Drug list with a list of drug names. Configuration only: Custom pump configuration without Drug Name.

Pressure management

Pressure modes

2 modes available: variable or 3 pre-set levels - Range from 50 to 900 mmHg (25 mmHg increment from 50 to 250 mmHg / 50 mmHg increment from 250 to 900 mmHg). Can be enabled / disabled and adjusted. Availability of PCA bolus DPS

The Dynamic Pressure System - DPS - warns of pressure variations. A risk of obstruction or a possible leak in the infusion line can thus be anticipated

Pressure monitoring

Graphic representation of the pressure in the infusion line and of the pressure limit thanks to the pictogram.

Anti-bolus system

Reduces significantly bolus after occlusion release : +/-1 mL max for a 50 mL syringe.

25

Alarms / Pre-alarms / Security

Pump status

- GREEN for infusion in progress.
- ORANGE for Low and Medium priority. RED for High priority.

Visibility at 4 meters minimum. All alarms are expressed by means of light

indicators, written words, pictograms and sound beeps Patient Handset status

When the pump is on (connected handset), a BLUE LED placed above the Bolus button lights up - Blinking light for PCA bolus request.

Syringes installation control

Protective cover check, syringe barrel clasp check, plunger head detection, antisiphon system check, flange detection.

Infusion control

Occlusion pressure pre-alarm, occlusion pressure alarm, end of infusion pre-alarm, end of infusion alarm, volume limit pre-alarm, volume limit alarm, hard and soft flow rate limits, start infusion at pause end.

Device control

Disengaged driving mechanism alarm, low battery pre-alarm, discharged battery alarm, battery capacity display in hours and minutes, unconfirmed programming, technical malfunction alarm (auto-test, rotation), drive system advance check, watchdog check, communication connection failure, plug-head disengagement, auto-lock/lock code (on Keypad).

Patient Handset control

Patient handset not connected. Patient handset button continuously pressed. Patient bolus refused.

Maintenance

Preventive maintenance warning

Technical specifications

Manual pusher

Protection for the ongoing infusion thanks to "Push-Guard" and the protective cover.

Display

Blue graphic LCD monochrome, size 66 mm x 33 mm(256 x 128 pixels).

Swinglock clamp

Versatile clamp that allows the fixation on a rail or on a pole, with locking mechanism allowing the pump to be permanently locked to the pole (Pole: 20-40 mm max. / Rail: 25-35 x 10 mm). Stackability

Up to 3 devices self-stackable on a pole

Pump dimensions (h/w/d) / weight

Without protective cover: 155 X 360 X 195 mm / ~ 2.5 kg

With protective cover: 155 X 360 X 210 mm / ~ 2.7 kg.

Patient Handset dimensions (h/w/d) / weight

Without cable: 20 X 35 X 115 mm / ~ 65 g /With cable: 20 X 35 X 1860 mm / ~ 65 g. Batterv

Characteristics: 7.2 V 2.2 Ah - Li-ion Smart battery, remaining battery life and

battery charge level available on the display.

Battery Life (when fully charged): WiFi disabled / not used: > 11 h at 5 mL/h - WiFi enabled: > 6 h at 5 mL/h Battery recharge: Pump OFF: < 6 h - Pump ON: < 20 h

CE 0123 marking in compliance with the Concil Directive 93/42/EEC

Protection against leakage current: Defibrillation-proof type CF Protection against

IEEE 802.11 a/b/g/n. Frequency Band: 2.400 -> 2.500 GHz (2.4 GHz is ISM band) / 4.900 -> 5.850 GHz (High Band).

OFDM with BPSK, QPSK, 16-QAM, and 64-QAM 802.11b with CCK and DSSS.

Waterproofness

ump: IP22. ; Patient handset: IP67

Electromagnetic compatibility EMC

Power supply

Medical Device Directive

Electrical Compliance

Usuability Engineering

Alarm system

IEC 6060

Wireless LAN Technology

Modulation

Wireless Security

Network Protocols

TCP, IPv4, DHCP, HTTP.

CE, FCC and IC compliant.

WPA/WPA2-Entreprise, WPA/WPA2-PSK

Compliance

100 V - 240 V ~ / 50-60 Hz with functional earth.

electric shocks: class II in accordance with IEC 60601-1

Agilia VP

Infusion

26

Flow rate range

0.1 - 1200 mL/h

0.1 mL/h increment from 0.1 to 99.9 mL/h, 1 mL/h from 100 to 1200 mL/h. Flow rate can be restricted (hard limits) with Vigilant Master Med, The Dose Error Reduction Software.

Flow rate accuracy

+/- 5 % and even better in most clinical situations.

Volume to infuse

0.1 - 9999 mL

Infusion Modes

ml /h modes: Volume + Flow rate Volume + Time Flow rate + Time Volume + Time + Rate.

Times of infusion

0 h 01 min - 168 h 00 min Warning function: a warning message can be activated and adjusted

from 0 h 01 min to 96h00min.

Priming

Manual or by using the purge/prime function of the pump.

Bolus

Direct bolus: adjustable 50 - 1200 mL/h (50 mL/h increment)

KVO

Automatic Keep Vein Open rate of 1 mL/h (adjustable from 1 to 20 mL/h) when volume limit is reached.

Pause

Programmable from 1 minute to 24 hours, increments 1 minute

Data log event

Up to 1500 data log events in real time.

Graphical history flow rates, pressure.

Night mode

The night mode decreases the brightness of the screen and the green lights. The key beep can be optionally turned off. The night mode can be programmed manually or automatically in a variable time range

Profiles

Basic Profile: infusion without any display of the drug names. 1 custom profile configurable with Vigilant Master Med. Drug list with a list of drug names. Configuration only: custom pump configuration without drug name.

Volumat lines administration sets

Free-flow protection

All sets integrate the SafeClip* that automatically clamps the line to avoid any risk of free-flow when the door is opened and when the set is disengaged.

Auto-test function: The patented** OCS (Occlusivity Check System) checks the correct working order of the pump in association with its tubing set, thus preventing any risk of free-flow

* French Patent FR2908176 / ** European Patent EP1031358

Pumping segment

The silicone pumping segment allows a tight flow rate accuracy as well as long term performances

Material

All Volumat Lines infusion sets are DEHP-free & Latex-free. PVC-free and opaque materials are available.

Needle-free access

Some sets integrate a needle-free Y injection site to protect the medical staff against the risk of needle-stick injuries.

Pressure management

Pressure modes

2 modes available: variable or 3 pre-set levels - Range from 50 to 750 mmHg (25 mmHg increment from 50 to 250 mmHg / 50 mmHg increment from 250 to 750 mmHa)

DPS

The Dynamic Pressure System - DPS - warns of pressure variations. A risk of obstruction or a possible leak in the infusion line can thus be anticipated.

Pressure monitoring

Graphic representation of the pressure in the infusion line and of the pressure limit thanks to the pictogram.

Anti-bolus system

Reduces significantly bolus after occlusion release (0.35 mL max.)

Alarms / Pre-alarms / Security

Pump status

- GREEN for infusion in progress. ORANGE for Low and Medium priority.
- RED for High priority

Visibility at 4 meters minimum.

All alarms are expressed by means of light indicators, written words, pictograms and sound beeps

Set installation control

Door's closing, set positioning, SafeClip control, OCS test.

Infusion control

End of infusion, imminent end of infusion, downstream occlusion, upstream occlusion, line disconnection, air in line, under flow rate, over flow rate, empty container, unconfirmed setting, end of pause, unauthorised flow rate (hard or soft), auto restart if false occlusion detected, start infusion at pause end.

Device control

Motor rotation check, power source indication, mains power disconnection, low battery, discharged battery, technical fault, watchdog check, communication connection failure, auto-lock/lock code (on Keypad).

Maintenance

Preventive maintenance warning.

Technical specifications

Pumping mechanism

2nd generation linear peristaltic pumping system with software adjustments and compensations

Display

Blue graphic LCD monochrome, size 66 mm x 33 mm. (256 x 128 pixels)

Swinglock clamp

Versatile clamp that allows the fixation on a rail or a pole (Pole: 20-40 mm max. / Rail: 25-35 x 10 mm)

Stackability

Up to 3 devices self-stackable on a pole

Dimensions (H/W/D) / Weight 135 x 190 x 170 mm / Approximately 2kg.

Battery

Characteristics: 7.2 V 2.2 Ah - Li-ion Smart battery, remaining battery life and battery charge level available on the display.

Battery Life (when fully charged): >8 h at 25 mL/h >5 h at 1200 mL/h

Battery recharge: - Pump OFE: < 6 h - Pump ON: < 20 h

Waterproofness

IP22

Power supply 100 V - 240 V ~ / 50 <u>/</u> 60 Hz with functional earth.

Compliance

Electromagnetic compatibility EMC IEC 60601-1-2, IEC 60601-2-24

Medical Device Directive

CE 0123 marking in compliance with the Concil Directive 93/42/EEC

Electrical Compliance

Protection against leakage current: Defibrillation-proof type CF Protection against electric shocks: class II in accordance with IEC 60601-1

Alarm system IEC 60601-1-8

Home healthcare Environment

IEC 60601-1-11

Usuability Engineering IEC 60601-1-6 and 62

Agilia VPMC & Agilia VPMCWiFi

Infusior

Flow rate range

0.1 - 1500 mL/h

0.1 mL/h increment from 0.1 to 99.9 mL/h (optionally 0.01 mL/h from 0.1 to 9.99mL/h), 1 mL/h from 100 to 1500 mL/h.

Flow rate can be restricted for each drug (soft and hard limits) with Vigilant Master Med, The Dose Error Reduction Software.

Flow rate accuracy

+/- 5 % and even better in most clinical situations

Volume to infuse

9999 mL

Infusion Modes

- mL/h modes: Volume + Flow rate, Volume + Time, Flow rate + Time, Volume + Time + Rate, Ramp-up / Ramp down, Sequential / Intermittent,
- Secondary / Pigyback, Drop/min. Dose rate modes: ng/h, ng/kg/min, ng/kg/h, microg/min, microg/k, microg/kg/min, microg/kg/h, mg/min, mg/h, mg/24h, mg/kg/min, mg/kg/h, mg/kg/24h, mg/m²/24h, g/h, g/kg/min, g/kg/h, g/kg/24h, mmol/h, mmol/kg/h, mmol/kg/24h, mU/min, mU/kg/min, mU/kg/h, U/min, U/h, U/kg/min, U/kg/h, kcal/h, kcal/24h, kcal/kg/h, mEq/min, mEq/h, mEq/kg/min, mEq/kg/h.
- Dilution setting: -- units / mL or -- units / -- mL.
- With or without loading dose.

Times of infusion

Oh01min - 168h00min. Warning function: a warning message can be activated and adjusted from 0h01min to 96h00min.

Primina

Manual or by using the purge/prime function of the pump.

Loading Dose

0.1 - 1500 mL/h. 0.10 - 9.99 mL/h: 0.01 mL/h increment. 10.0 - 99.9 mL/h: 0.1 mL/h increment.

100 - 1500 mL/h: 1 mL/h increment.

Bolus

- Direct bolus: Rate : 50 1500 mL/h (50 mL/h increment) Programmed bolus (Dose or volume / time): 0.1 - 1000 mL
- 0,01 9999 unit / 1 second 24 h.

KVO

Automatic Keep Vein Open rate of 1 mL/h (adjustable from 1 to 20 mL/h) when volume limit is reached.

Pause

Programmable from 1 minute to 24 hours, increments 1 minute

Data logo event

Up to 1500 data log events in real time.

Graphical history

Flow rates, pressure

Night mode

The night mode decreases the brightness of the screen and the green lights. The key beep can optionally be turned off.

The night mode can be programmed manually or automatically in a variable time range

Profiles

- Basic Profile: infusion without any display of the drug names 19 Custom profiles configurable with Vigilant Master Med: Drug library to be

created with up to 200 drugs. Drug list with a list of drug names.

Configuration only: Custom pump configuration without Drug Name.

Volumat lines administration sets

Free-flow protection

All sets integrate the SafeClip* that automatically clamps the line to avoid any risk of free-flow when the door is opened and when the set is disengaged. Auto-test function: The patented** OCS (Occlusivity Check System) checks the correct working order of the pump in association with its tubing set, thus preventing any risk of free-flow. * French Patent FR2908176 / ** European Patent EP1031358

Pumping segment

The silicone pumping segment allows a tight flow rate accuracy as well as long term performances.

Material

All Volumat Lines infusion sets are DEHP-free & Latex-free. PVC-free and opaque materials are available.

Needle-free access

Some sets integrate a needle-free Y injection site to protect the medical staff against the risk of needle-stick injuries.

Pressure management

Pressure modes

2 modes available: variable or 3 pre-set levels - Range from 50 to 750 mmHg (25 mmHg increment from 50 to 250 mmHg / 50 mmHg increment from 250 to 750 mmHg).

DPS

The Dynamic Pressure System - DPS - warns of pressure variations. A risk of obstruction or a possible leak in the infusion line can thus be anticipated.

Pressure monitoring

Graphic representation of the pressure in the infusion line and of the pressure limit thanks to the pictogram.

27

Anti-bolus system Reduces significantly bolus after occlusion release (0.35 mL max.).

Alarms / Pre-alarms / Security

Pump status

- GREEN for infusion in progress
- ORANGE for Low and Medium priority,
- RED for High priority Visibility at 4 meters minimum.
- All alarms are expressed by means of light indicators, written words, pictograms and sound beeps.

Set installation control

Door's closing, set positioning, SafeClip control, OCS test

Infusion control

End of infusion, imminent end of infusion, downstream occlusion, upstream occlusion, line disconnection, air in line, under flow rate, over flow rate, empty container, unconfirmed setting, end of pause, unauthorised flow rate (hard or soft), keypad manual locking or keypad autolock, autorestart if false occlusion detected, start infusion at pause end.

Device control

Motor rotation check, power source indication, mains power disconnection, low battery, discharged battery, technical fault, watchdog check, communication connection failure, auto-lock/lock code (on Keypad). Maintenance

Preventive maintenance warning.

Technical specifications

Pumping mechanism

2nd generation linear peristaltic pumping system with software adjustments and compensations

Display

Blue graphic LCD monochrome, size 66 mm x 33 mm (256 x 128 pixels) Swinglock clamp

Versatile clamp that allows the fixation on a rail or a pole (Pole: 20-40 mm max. / Rail: 25-35 x 10 mm)

Stackability

Up to 3 devices self-stackable on a pole Dimensions (H/W/D) / Weight

135 x 190 x 170 mm / Approximately 2kg. Battery

Characteristics: 7.2 V 2.2 Ah - Li-ion Smart battery, remaining battery life and battery charge level available on the display.

Battery Life (when fully charged):

- Agilia VP MC and Agilia VP MC WiFi (WiFi disabled / not used): > 8 h at 25 mL/h. > 5 h at 1500 mL /h
- Agilia VP MC WiFi (WiFi enabled): > 5 h at 25 mL/h. > 4 h at 1500 mL/h

Battery recharge: Pump OFF: < 6 h . Pump ON: < 20 h

Waterproofness

Power supply

100 V - 240 V ~ / 50 / 60 Hz with functional earth.

Compliance

Electromagnetic compatibility EMC

IEC 60601-1-2, IEC 60601-2-24

Medical Device Directive CE 0123 marking in compliance with the Concil Directive 93/42/EEC

Electrical Compliance

Home healthcare Environment

Usuability Engineering

IEC 60601-1-6 and IEC 62366

Wireless LAN (For Agilia VP MC WiFi only)

WPA/WPA2-Entreprise, WPA/WPA2-PSK

Protection against leakage current: Defibrillation-proof type CF Protection against electric shocks: class II in accordance with IEC 60601-1

Frequency Band: 2.400 -> 2.500 GHz (2.4 GHz is ISM band) / 4.900 -> 5.850 GHz (High Band).

OFDM with BPSK, QPSK, 16-QAM, and 64-QAM 802.11b with CCK and DSSS

Alarm system IFC 60601-1-8

IEC 60601-1-11

Technology IEEE 802.11 a/b/g/n

Modulation

Wireless Security

Network Protocol

TCP, IPv4, DHCP, HTTP. CE, FCC and IC compliant.

Agilia Link 4, 6, 8

Dimensions - Weight

Agilia Link 4

Dimensions (H/W/D): 718 mm (28.27 in) x 203 mm (7.99 in) x 121 mm (4.76 in) Weight: 4 kg (8.82 lb).

Agilia Link 6

Dimensions (H/W/D): 1004 mm (39.53 in) x 203 mm (7.99 in) x 121 mm (4.76 in) Weight: 5.2 kg (11.46 lb).

Agilia Link 8

Dimensions (H/W/D): 1290 mm (50.79 in) x 203 mm (7.99 in) x 121 mm (4.76 in) Weight: 6.09 kg (15.21 lb).

Mains power input specifications

Function

Primary power source for Agilia power outlets.

Connector

Standard line outlet IEC type C14 - male - 3 poles

Power supply 100 V to 240 V AC / 50 / 60 Hz.

Maximum power (with pumps) Agilia Link 4: 60 VA Agilia Link 6: 90 VA

Agilia Link 8: 120 VA

Protective fuses

2 fuses, 2 A timed with high breaking capacity - T 2A H 250 V Fuseholder is externally accessible on AC power inlet connector.

Electric protection

Class I with protective earth, with 3-wire power cord.

Agilia pump power output specifications

Function Power source output for Agilia infusion pumps.

Connector

Standard line outlet IEC type C13 - female - 3 poles.

Power supply 100 V to 240 V AC / 50 / 60 Hz.

Maximum Power

15 VA per outlet

Protective fuses Report to AC power input fuses.

ON/OFF power

No power on empty position - Earth pole is functional earth only.

Mechanical Specifications for locking clamps

Pole Diameter: from 16 to 42 mm.

Rail Height: from 16 to 42 mm / Depth: 10 mm max.

Compliance With Standards

CE

Complies with the 93/42/CEE Medical directive.

Safety of electromedical equipments:

- Complies with EN/IEC 60601-1
- . IP22 protection against dust and splashing liquid.
- . Protection against leakage current; type B applied part.
- . Class I with protective earth.

Agilia power outlets are wired on internal functional earth which is connected to the functional earth terminal. In order to reduce residual current that may disturb ECG or EEG device, this terminal shall be connected to the hospital infrastructure using the specific cable accessory.

EMC (electromagnetic compatibility)

Complies with EN/IEC 60601-1-2

Link+ Agilia 4, 6, 8

Data communication connector

1. Infrared (IR) connector specifications

Function: Data communication with the Agilia IV infusion pumps. Mode: Wireless optical communication using infrared light Compatibility: Asynchronous Serial Infrared (SIR) physical layer irPHY 1.0, baseband no carrier. Transport protocol: Proprietary. Speed: 115.2 kb/s max. Wavelength: 880 nm to 900 nm infrared band with 45 nm spectral bandwidth. Eyes safety: < 500 mW/sr maximum intensity for class 1 of IEC/EN 60625-1 January 2001.

2. USB PC connector specifications

Function: External PC connection for maintenance and configuration. Connector: External standard Mini B slave connector. Indicator: External standard Mini B slave connector. Output power: No power output available and remote host power not used Compatibility: USB 2.0 OTG Slave role only. Insulation: Not insulated from USB external device, but provides double insulation (4 kV) from mains

Speed: 480 Mb/s max. (theoretical).

RS232 serial communication connector specifications

Function: System management, PC, PDMS, or maintenance connection. Connector: ADAM TECH shielded circular female connector, 3 pins. Indicator: Blue LED. Compatibility: RS232 levels, serial asynchronous, half duplex. Insulation: 1.5 kV insulation from external system + provides double insulation

(4 kV) from mains Speed: 115.2 kb/s max. (theoretical)

Wired network connector specifications

Function: System management, PC, or maintenance connection. Connector: RJ45 8 pins. Indicator: Blue LED Compatibility: IEEE 802.3 Ethernet 10baseT or fast Ethernet 100baseT, twisted pairs. Full duplex Insulation: 1.5 kV insulation from external system + provides double insulation (4 kV) from mains Speed: Automatic speed selection 10 Mb/s or 100 Mb/s (theoretical)

5. Nurse call connector specifications

Function: Data processing and communications. Processor: 32 bits, 400 MHz. Central memory: 64 Mbytes, high speed RAM 266 MHz Flash memory: Non volatile 256 Mbytes Operating system: Safety and flexible multitasking / multithreading operating system with GPL license

User interface specifications

Pump centralization display Function: displays infusion pump alarms and pre-alarms. Size: 70 mm x 30 mm - Type: LED Viewing angle: 360° @ 4 meters. Color: RED (pump alarms - high priority) / YELLOW (pump pre-alarms - Medium and low priority) / RED and YELLOW (maintenance mode).

Main status indicator Function: displays main connected status - Type: LED - Color: GREEN.

Battery status indicator

Function: displays Link+ Agilia battery status and alarm Type: LED - Color: GREEN / YELLOW / RED.

Reset button

Function: reboots Link+ Agilia internal software Type: protected push button.

Battery specifications

Function

Backup battery for mains power failures and transport of the rack

Access

Internal battery holder accessible with specific tools by qualified engineer.

Characteristics

7.2 V / 2.2 Ah - Lithium Ion rechargeable battery

Battery autonomy

1 H min

Self protections

Over-current, over-discharge, over-voltage and overtemperature

Battery life

Preventive replacement after 3 years.

Mains power input specifications

Function

Primary power source for Agilia power outlets and for internal electronics Link+ Agilia.

Connector

Standard appliance inlet IEC type C14 - male - 3 poles

Power supply

100 V to 240 V AC / 50 - 60 Hz

Maximum power (with pumps)

- Link+ Agilia 4:75 VA
- Link+ Agilia 6: 105 VA

Link+ Agilia 8:135 VA

Protective fuses 2 fuses, 2 A timed with high breaking capacity - T 2A H 250 V. Fuseholder is externally accessible on mains power inlet connector.

Electric protection

Class I with protective earth, with 3-wire power cord.

Agilia pump power output specifications

Function

Power source output for Agilia infusion pumps.

Connector

Standard line outlet IEC type C13 - female - 3 poles

Power supply 100 V to 240 V AC / 50 - 60 Hz

Maximum power 15 VA per outlet.

Protective fuses

Report to mains power input fuses

On/Off power

No power on empty position - Earth pole is functional earth only.

Dimensions - Weight

Link+ Agilia 4

Dimensions (H/W/D): 720 mm (28.35 in) x 195 mm (7.68 in) x 163 mm (6.42 in) Weight 4.1 kg (9.04 lb).

Link+ Agilia 6

Dimensions (H/W/D): 1010 mm (39.76 in) x 195 mm (7.68 in) x 163 mm (6.42 in) Weight 5.2 kg (11.46 lb).

Link+ Agilia 8

Dimensions (H/W/D): 1290 mm (50.79 in) x 195 mm (7.68 in) x 163 mm (6.42 in) Weight 6.4 kg (14.11 lb).

Mechanical Specifications for locking clamps

Pole Diameter: from 16 to 42 mm.

Height: from 16 to 42 mm / Depth: 10 mm max.

Compliance

CE

Rail

Complies with the 93/42/CFF Medical directive

Safety of electromedical equipments

- Complies with EN/IEC 60601-1.
- IP22 protection against dust and splashing liquid.
- Protection against leakage current; type B applied part.
- Class I with protective earth.

Agilia power outlets are wired on internal functional earth which is connected to the functional earth terminal. In order to reduce residual current that may disturb ECG or EEG device, this terminal shall be connected to the hospital infrastructure using the validated Fresenius cable accessory.

EMC (electromagnetic compatibility) Complies with EN/IEC 60601-1-2

Centerium Vigilant Insight & Vigilant Bridge

Vigilant Insight and Vigilant Bridge are applications hosted in Centerium version 2.0

Hardware Requirements

The 1 hardware requirements for Centerium are dependent on the number of pumps used, as more powerful hardware is needed when Centerium is used with a large number of pumps. Centerium was validated against the following host computer requirements:

Number of devices	Up to 250 pumps	Up to 500 pumps	Up to 1000 pumps	Up to 3000 pumps	Up to 4500 pumps								
Configuration	1-tier*	2-tier**	2-tier**	2-tier**	2-tier***								
Centerium Application Server													
Number of devices	Up to 250 pumps	Up to 500 pumps	Up to 1000 pumps	Up to 3000 pumps	Up to 4500 pumps								
Processor/Nb of cores@Min. Freq.	Xeon E5/4@2,1GHz	Xeon E5/4@2,1GHz	Xeon E5/8@2,1GHz	Xeon E5/8@2,1GHz	Xeon E5/8@2,1GHz								
Total Physical Memory	8	8	16	32	32								
Disk Size (GB)	1000	200	200	200	200								
NIC	IEEE 802.3 10/100/1000 Mbps card												

Centerium DataBase Server

Number of devices	Up to 250 pumps	Up to 500 pumps	Up to 1000 pumps	Up to 3000 pumps	Up to 4500 pumps							
Processor/Nb of cores@Min. Freq.		Xeon E5/4@2,1GHz	Xeon E5/8@2,1GHz	Xeon E5/8@2,1GHz	Xeon E5/16@2,1GHz							
Total Physical Memory	na	8	32	64	64							
Disk Size (GB)		1000	1000	1000	1000 1000							
NIC		IEEE 802.3 10/100/1000 Mbps card										

Supported Operating Systems:

Microsoft Windows Server 2012 Standard

Microsoft Windows Server 2012 R2

· Microsoft Windows Server 2016 Standard

Supported SQL Server versions:

SQL Server 2012 Standard or Business Intelligence or Enterprise Edition.

• SQL Server 2016 Standard or Enterprise Edition.

* 1 physical or virtual server supports both Centerium application & database.

** 2 physical or virtual servers are needed, at minimum: 1 dedicated server for Centerium application & 1 dedicated server for Centerium database.

*** 3 physical or virtual servers are needed, at minimum: 2 dedicated servers for 2 distinct Centerium application instances (max. pumps supported is 3000 on one Centerium application) and 1 dedicated server for Centerium Database (max. pumps supported is 4500 on one Centerium database).

	Windows Server 2016	Windows Server 2012	Windows Server 2012 R2	Windows Versions other than specified
SQL Server 2016 Standard	Validated	Validated	Not Validated*	Not Supported**
SQL Server 2012	Not Validated*	Validated	Validated	Not Supported**
SQL Server (Releases other than 2016 and 2012)	Not Supported**	Not Supported**	Not Supported**	Not Supported**

* The installer will display a message stating that the version has not been validated. Use with other versions must be validated prior to use.

** The Centerium Installer enforces usage for specified versions; use with other versions will be prevented by the installer.

Security requirements

Centerium software must be protected with an up-to-date virus scanner.

Vigilant Bridge

Product characteristics

- Features: allows auto-documentation with PDMS/EMR using: • HL7 V2: 6 messages
- IHE Patient Care Device (PCD) Technical Framework
- With Device Enterprise Communication (DEC) profile
- With Infusion Pump Event Communication (IPEC) profile

Link+ Agilia rack communicates with Centerium over the hospital 802.3 based intranet.

Language: English.

Hardware requirements

Vigilant Bridge software must be installed on the same server as Centerium Data Management Solution.

Please refer to Centerium data sheet for Software requirements, adding for Vigilant Bridge:

Software requirements

Vigilant Bridge software must be installed on the same server as Centerium Data Management Solution.

- OpenVPN server version 2.3.6
- Visual C++ Redistribuable package for Visual Studio 2012 Update 4, 64 bit
- Python programming language version 2.6.5

All these software: Redistributable Package are installed automatically during software installation.

Connected devices requirements

Vigilant Bridge software is compatible with the following devices:

- Link 4+ Agilia (4 pump slots) with firmware version 3.0
 Link 6+ Agilia (6 pump slots) with firmware version 3.0
- Link 8+ Agilia (8 pump slots) with firmware version 3.0
- And
- All Agilia Connect VP pumps with firmware version 1.4 and 2.2.c
- All Agilia Connect SP pumps with firmware version 1.6, 1.6a and 2.2

Pumps must be connected through a Link+ Agilia. A maximum of 100 Link+ can be connected simultaneously.

• Centerium 1.0b and 1.0c.

Cable requirements

• Ethernet RJ45 cable. Category 5e minimum.

Security requirements

Vigilant Bridge software must be installed on the same server as Centerium Data Management Solution.

Please refer to Centerium Administrator's Guide for Security requirements.

Storage area requirements

Vigilant Bridge software must be installed on the same server as Centerium Data Management Solution.

Please refer to Centerium for Hardware and Software requirements.

Vigilant Master Med

Supports two types of deployment models

Deployment model

Description Single tier Both Vigilant Master Med and the application database management system (DBMS) are installed on the same host computer. Multi-tier Vigilant Master Med and its DBMS are installed on separate host computers.

Hardware Requirements

	1-Tier 4 3 GHz 16 GB	2-Tier										
	4		Database Server									
	1-Tier	Application server	Microsoft SQL Server Standard Edition	Microsoft SQL Server Express Edition								
Core	4	4	4	4								
Processor	3 GHz	3 GHz	3 GHz	3 GHz								
Memory	16 GB	16 GB	16 GB	8 GB								
Disk size	1 tb	100 GB	1 tb	500 GB								
Network Interface Card	IEEE 802.3 10/ 100 /1000 Mbps card	IEEE 802.3 10/ 100/ 1000 Mbps card	IEEE 802.3 10/ 100/ 1000 Mbps card	IEEE 802.3 10/ 100/ 1000 Mbps card								

Microsoft® Visual C++ 2012 Redistributable Package (x86 or x64): 25 MB¹. Microsoft® .Net Framework 4.5: 850 MB1

Vigilant Master Med software: < 80 MB.

Display with minimum resolution 1280x720. •

USB port to communicate with the pump.

Ethernet port to communicate with the Centerium server.

. DVD-Rom drive.

¹ Microsoft® .Net framework version 4.5 and Microsoft® Visual C++ 2012 Redistributable Package are installed automatically during software installation. Please refer to "Administrator's Guide" document for additional information.

Cable Requirements

Agilia USB cable.

Computer Software Requirements

Operating system

- . Windows 7 Entreprise SP1 (64-bit)
- Windows 10 Entreprise (64-bit) Windows Server 2012 R2 Standard (64-bit)
- Windows Server 2016 Standard (64-bit)

Adobe® Acrobat reader version 11 or above.

Internet Information Services (IIS)

Vigilant Master Med requires one of the following version of IIS, dependent on the operating system:

Operating system	IIS version							
Windows 7	7.5							
Windows 10	10.0							
Windows Server 2012	8.5							
Windows Server 2016	10.0							

NET framework

Vigilant Master Med requires the following framework to be installed on the system: Microsoft .NET 3.5 Framework

. Microsoft .NET 4.5 Framework (or higher)

Web browsers

Vigilant Master Med is compatible with the following web browsers:

- Internet Explorer 11
- Google Chrome

SQL server platform

- Microsoft SQL Server 2012 Service Pack 4 (SP4)
- Microsoft SQL Server 2012 (SP4) Express Microsoft SQL Server 2016 Service Pack 1 (SP1)
- Microsoft SQL Server 2016 (SP1) Express

Connected Devices Requirements

Vigilant Master Med software is compatible with the following devices: Agilia VP, Agilia VP MC and Agilia VP MC WiFi Volumetric Infusion Pumps

- with software version 2.2 or above. Agilia SP, Agilia SP MC and Agilia SP MC WiFi Syringe Infusion Pumps with
- software version 2.2 or above. Agilia SP TIVA and Agilia SP TIVA WiFi Syringe Infusion Pumps with software
- version 2.2 or above.
- Agilia SP PCA WiFi Syringe Infusion Pump with software version 3.1 or above. Centerium 2.0 or above

Security Requirements

Vigilant Master Med software must be protected with an up-to-date virus scanner and firewall.

Vigilant Master Med software should be configured to support user authentification as described in the "Administrator's Guide" document.

32

Vigilant Sentinel

Product characteristics

Features: Aggregated view at the ward level, detailed views at the bedside level and empty container view.

Scalability: 24 beds, 2 links per bed, 384 pumps.

Languages: English, Spanish, German, French, Dutch, Italian, Czech, Slovak, Brazilian Portuguese, Bahasa, Polish, Hungarian, European Portuguese.

Hardware requirements

Computer requirements: Desktop PC mandatory, no laptop allowed.

Display requirements: Display with resolution 1920 x 1080. Minimum recommended size 24 inches Possibility to use touchscreen or mouse.

Cable requirements: Ethernet RJ45 cable: category 5e minimum.

Computer software requirements

Microsoft Windows 8.1, 64 bits. Microsoft Windows 10, 64 bits. .Net framework version 4.6.2 and Microsoft® Visual C++ 2015 Redistributable Package are installed automatically during software installation. Adobe Acrobat Reader. Please refer to software Installation Instructions for additional information.

Connected devices requirements

Vigilant Sentinel software is compatible with the following devices:

- Volumat standard with firmware version equal to 1.2e •
- Volumat MC with firmware version equal to 2.3f
- Injectomat standard with firmware version equal to 2.5g •
- Injectomat MC and TIVA with firmware version equal to 4.3h
- . All VP pumps with firmware version 1.4 and later versions up to and including 2.2.x
- All SP pumps with firmware version 1.6a and later versions up to and including 2.2.x
- Link+ 4 (4 pump slots) with firmware version 3.0 • •
- Link+ 6 (6 pump slots) with firmware version 3.0 Link+ 8 (8 pump slots) with firmware version 3.0

Security requirements

Vigilant Sentinel software must be protected with an up-to-date virus scanner. Vigilant Sentinel software must be configured to support user authentication as described in the software Installation Instructions.

Storage area requirements

A storage area must be available and allocated with the following specifications: Data volume: 50 MB.

Delivery Media

CD-ROM including software and product documentation in electronic and printed form. Key 2 download site at https://key2.fresenius-kabi.com

Agilia Partner

Hardware Requirements

Processor Core i3 2GHz or above. Memory of 4 GB RAM. 5 GB free space on the hard drive to install: Microsoft® Visual C++ 2012 Package (x86 or x64): 25 MB. Microsoft® .Net Framework 4.5: 850 MB.

- Agilia Parner software: < 200 MB.Display with minimum resolution 1280x720.
- USB port to communicate with the pump or on the Link+. •
- Network connecteur to communicate with the Centerium server.

CD-Rom drive.

Microsoft® .Net framework version 4.5 and Microsoft® Visual C++ 2012 Redistributable Package are installed automatically during software installation. Please refer to "Software installation instructions" document for additional information.

Cable Requirements

- Agilia USB cable.
- With Link+, mini USB cable

Computer Software Requirements

Microsoft® Windows 7, 32 and 64 bit version with Service Pack 1 or above.Adobe® Acrobat reader version 11 or above.

Connected Devices Requirements

Agilia Partner software 3.0 is compatible with the following:

- Agilia VP Volumetric Infusion Pump with software version 1.3 or above. Agilia SP Syringe Infusion Pump with software version 1.5 or above. Agilia SP PCA Advanced Syringe Infusion Pumps for Patient Controlled Analgesia (PCA) with software version 3.1 or above.
- Link+ 3.0 (a.k.a. D14) or above.
- Centerium 1.0 or above.

Security Requirements

Agilia Partner software must be protected with an up-to-date virus scanner and firewall.

Agilia Partner software should be configured to support user authentification as described in the "Software installation instructions" document.

Storage Area Requirements

A storage area must be available and allocated according to the following specifications: Database volume: 100 MB per pump.

No	otes				 	 		 			 					_	
_					 	 		 			 					_	
_					 	 		 			 					_	Dag
_					 	 		 			 					_	Page 35
_					 	 		 			 					_	
_	_		_		 _	 _	_	 _			 				_	_	
_					 	 		 			 					_	
_					 	 		 			 					—	
_					 	 		 			 					_	
_					 	 		 			 					—	
_					 	 	_	 			 					_	
_					 	 		 			 					_	
_					 	 		 			 					_	
_					 	 		 			 					—	
_					 	 		 			 					_	
_					 						 					_	
_	_			_	 				_							_	
_					 	 		 			 					_	
_					 	 		 			 					—	
_					 	 		 			 					_	
_											 					_	
_		_	_		 _	 	_	 _		_	 _	_	_	_		_	

Accessories



The Infusion Pump Rolling Stand is designed to accommodate from 1 up to 3 Agilia pumps. to a maximum weight load of 6.8 kg.

It benefits from a telescopic bar with four robust plastic hooks on top, on which the infusion bags can be hanged (up to 4 bags, 2 kg each).

It is mounted on 5 wheels, all of them have brakes, and there is an adjustable handle on the central bar.

Medical device classification: class I

The Multi-Channel Rolling Stand is designed to attach a Link Agilia rack.

Its central bar is situated at the back and allows positioning the pumps so that the centre of gravity of the system is in the middle of the rolling stand.

There are 6 hooks (3 different heights) available on the top of the telescopic bar allowing to hang up to 6 infusion bags (6kg maximum in total).

Medical device classification: class I

The Twin Link Rolling Stand is a big robust accessory with two poles designed to attach two Link Agilia Racks with their respective Agilia pumps. Each pole can support a set of IV pumps, including Agilia Link 8 with 8 Agilia pumps.

The rolling stand is mounted on a telescopic bar with 6 hooks on top, each one can support up to 2 kg.

Medical device classification: class I

Foldable handle

The Handle is an optional accessory to the Multi-Channel Rolling Stand that helps transporting it from one place to another.

Medical device classification: class I

Tray

The Tray is an optional accessory to the Multi-Channel Rolling Stand that allows laying small items (syringe, bag, line...) needed for handling or preparing the infusion. It is not designed to carry any pump.

Medical device classification: class I

U-support

The U-support is an accessory to the Multi-Channel Rolling Stand that can be attached to it thanks to a screwable handle. It can be used to attach small lightweight medical devices (4 kg maximum on each side) like an enteral feeding pump (Amika) or a CVP device (Central Venous Pressure).

Medical device classification: class I





Duo Agilia

The Agilia Duo is a device to be attached to two Agilia pumps connected in tandem, allowing to power them by using only one single power cable.

GMDN classification: 42498

Medical device classification: I





Holder for Ambulance

The Agilia Holder for Ambulance is a medical device intended to be used in road ambulances equipped with AC power source and a horizontal rail in order to fix one Agilia IV pump.

Agilia Holder for Ambulance is designed to be used only on ISO 19054:2005 rails.

Medical device classification: class 1



Drop sensor

The Drop sensor is an optional device that can be used with the Agilia VP and Agilia VP MC pumps and placed around the drip chamber of the Volumat Lines. All drops falling inside the drip chamber are detected and counted.

Medical device classification: class IIb

Agilia USB cable

USB port to be connected to a PC / «Binder » port to be plugged to the back of the Agilia pump.

GMDN classification: 47487

Medical device classification: class I

Link+ Agilia RS232 cable

RS232 port to be connected to a PC / connector to be plugged to the RS232 port of the Agilia Link.

GMDN classification: 47487

Medical device classification: class I

Link+ Agilia Nurse Call cable

Cable to be connected to the nurse call system of the hospital / connector to be plugged to the nurse call port of the Agilia Link.

GMDN classification: 47487

Medical device classification: class I



Notes _ _ _ _ Page 38 _ _ _ _ _____ _ _____ _ _ _ _ _ _ _ _ _ _ _ -____ _ _ _ _ _ _ _ _ _ _

Not	es															
		 						 				 	 	 	_	
		 						 				 	 	 	_	
		 						 				 	 	 	_	Page
		 	—	—	—	—	—	 	—	—	—	 —	 	 	—	39
		 		—				 —				 	 	 	_	
		 						 				 	 	 	_	
		 						 				 	 	 	_	
		 						 				 	 	 	_	
		 						 				 	 	 	_	
		 						 				 	 	 	_	
		 						 				 	 	 	_	
_		 						 				 	 	 	_	
		 						 	_			 	 	 	_	
		 						 				 	 	 	_	
		 						 				 	 	 	_	
		 		—		—		 —				 	 	 	_	
		 		—				 —			—	 	 	 	_	
		 						 				 	 	 	_	
		 						 				 	 	 	_	
		 						 				 	 	 	_	
		 						 				 	 	 	_	
		 						 				 	 	 	_	
		 						 				 	 	 	_	
		 						 				 	 	 	_	
_															_	
		 										 	 	 	_	
		 						 				 	 	 	—	

Customer contact

Agilia, Centerium and Vigilant are registered trademarks by Fresenius Kabi in selected countries. Due to our policy of continuous product development as well as changes in standards, the features described are subject to change. Please contact us for the most updated information. These medical devices are regulated by health authorities. Some are CE according to European Medical Device Directive. Others are CE0123. Pictures are not contractual.





Fresenius Kabi AG 61346 Bad Homburg Germany Phone: +49 (0) 6172 / 686-0 www.fresenius-kabi.com

